# cosmo

# D1A050000

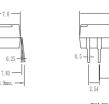
UL 60950 (File No.E108430)

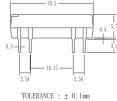
#### **Features**

- 1. Molded epoxy body.
- 2. Dip type construction with the same terminal pitch as ICs or TTLs simplifies PC board designing. In addition, the high sensitivity allows direct driving by TTL, etc.
- 3. Automatic insertion compatible.
- 4. Sealed construction permits automatic flow soldering and cleaning.
- 5. Diode & Magnetic shield are available.

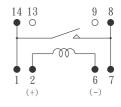








### **Schematic:Top View**



#### **Coil Ratings**

		(AT 20 C)
Parameter	Rating	Unit
Coil Resistance	500	Ω( ±10%)
Nominal Coil Voltage	5	VDC
Maximun Continuous Voltage	10	VDC
Must Operate	3.75	VDC
Must Release	1.0	VDC
Rated Current	10	mA

## **Electrical Characteristics**

Parameter	Rating	Unit
Contact Resistance	100	mΩ(max)
Operate Time	0.5	ms(max)
Bounce Time	0.5	ms(max)
Release Time	0.2	ms(max)
Insulation Resistance (100VDC)	10 <sup>11</sup>	Ω (min)
Power	10	VA(max)
Switching Voltage	200	VDC(max)
Switching Current	0.5	A(max)
Carry Current	1.0	A(max)
Breakdown Voltage (Across Open Contact)	250	VDC(min)
(Between Coil & Contact)	500	VDC(min)
Life Expectancy (Signal Level)	10 <sup>8</sup>	
Operating Temp	-40 to 85	D°
Storage Temp	-50 to125	D°
Resonant Frequency	3.5	KHZ
Vibration (10-2000HZ)	20	g(max)
Minimum Permissible Load	100	mVDC 10µA

2